

# **Tie Technology DK, SK Reliable sealing of tie points**

Product Brochure – Issue 04/2019



# Content

#### System advantages

- 4 Tie Technology DK, SK
- 6 The right solution for all requirements
- 8 Careful working procedures guarantee tight and clean tie points
- 10 Special application features

#### Overview

- 12 DK Sealing Cones
- 14 SK Anchor Cones

#### Issue 04/2019

#### Publisher

#### PERI GmbH Formwork Scaffolding Engineering Rudolf-Diesel-Strasse 19 89264 Weissenhorn

89264 Weissenhorn Germany info@peri.com www.peri.com

#### **Project examples**

16 Tie Technology DK, SK

#### Components

18 Tie Technology DK, SK components

#### Important information

All current safety regulations and guidelines applicable in those countries where our products are used must be observed.

The photos shown in this brochure feature construction sites in progress. For this reason, safety and anchor details in particular cannot always be considered as conclusive or final. These are subject to the risk assessment carried out by the contractor.

In addition, computer graphics are used which are to be understood as system representations. For ensuring a better understanding, these and the detailed illustrations shown have been partially

reduced to show certain aspects. The safety installations which have possibly not been shown in these detailed descriptions must nevertheless still be available. The systems or items shown might not be available in every country.

Safety instructions and load specifications are to be strictly observed at all times. Separate structural calculations are required for any deviations from the standard design data.

The information contained herein is subject to technical changes in the interests of progress. Errors and typographical mistakes reserved.



## Tie Technology DK, SK

#### The difficulties

The conventional methods used to waterproof tie points are, in practice, not reliable. During hardening, shrinkage cracks form in the concrete which run through the entire wall thickness along the tie point. Difficulties also arise during striking. Construction sequences require striking to take place just one day after concreting. In the process, the tie rod nut is released by means of several hammer blows. Tie rods and mounting parts can therefore be shaken through the vibrations. Furthermore, the tension force of the tie rod acts in one direction after the release of one formwork half. This results in the formation of hairline cracks around the mounting parts. The customary expansion of the tie rod during concreting, and the inevitable compression when being released, results in cracks being formed between the tie rod and concrete.

#### The requirements

The two variants from PERI fully meet the requirements.

In order to seal the tie points, great care must be taken regardless of the method used.

PERI has developed a new technique for the subsequent sealing of tie points. Thereby, there is a much better chance of achieving dense and tight walls rather than using conventional solutions. By sealing the tie points, the end result can still be influenced whereas embedded sealing components are no longer accessible. And the experienced operator knows just how many uncertainties are involved in concreting and curing.

#### The solution

PERI Tie Systems DK and SK are:

- waterproof
- gas impermeable
- fire-resistant F 90
- soundproof

# Faulty mounting of waterstop centre piece


One very common installation error is working with spacer tubes on the two tie rods on either side of the mounted component. These permeable tubes allow the water to penetrate right into the middle of the wall thus making the expensive waterstop centre piece ineffective.

# Faulty mounting of fibre concrete spacer tube

The biggest disadvantage is that the tubes can split. One hammer blow too many or slight overtightening of the nuts leads to cracking or splitting of the fibre concrete spacer tubes.



Shrinkage crack formation endangers the water impermeability with waterstop centre pieces



... as well as with concreted tie rods

#### The safe solution

With PERI Tie Technology DK and SK.



A tightly closed tie point is the most cost-effective!

# The right solution for all requirements

#### **DK Sealing Cone System**

#### **Advantages**

- DK Sealing Cones can be effortlessly unscrewed with the cone spanner.
- DK Sealing Cones can be re-used many times.
- All DK Sealing Cones DW 15, 20, 26 have the same outside form, i.e. one concrete cone fits all cone openings.
- Targeted use for dealing with seepage water.
- Waterproof concrete, soundproof and fireproof walls for wall thicknesses up to 60 cm.

#### **Application**

The system consists of 2 re-usable DK Sealing Cones and one concreted Spacer Tube. The end-to-end tie rod is advantageous when shuttering. The Sealing Ring DW 15 between the cone and formwork compensates for any unevenness, and prevents laitance trickling in.



#### SK Tie Cone System

#### **Advantages**

- SK Tie Cones have a long service life. Plastic tubes can be replaced.
- SK Tie Cones can be simply unscrewed for ease of striking.
- Used for walls in high security areas with lost tie rods.
- Can also be used as a stable spacer with tube for wall thicknesses greater than 60 cm. The tie rod is re-usable.

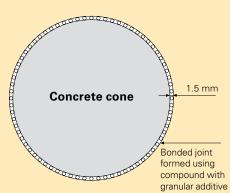
#### **Application**

The SK System consists of 2 re-usable SK Tie Cones and 3 tie rods, the middle one of which can be embedded in the concrete (e.g. for vaults and strongrooms, and buildings providing radiation protection). For all other applications, a spacer tube is used to enable the middle tie rod to be recovered. The closing process with the Sealing Ring DW 15, 20, 26 is carried out similar to the handling with the DK Sealing System.



#### The concrete cones

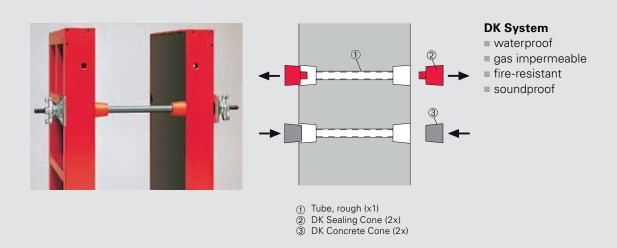
- Smooth non-porous surface
- Grey concrete colour
- Hardness strength in the centre 100 N/mm²
- Imperviousness tested on the basis of DIN 1048 Part 5 (corresponds to 50 m head of water)

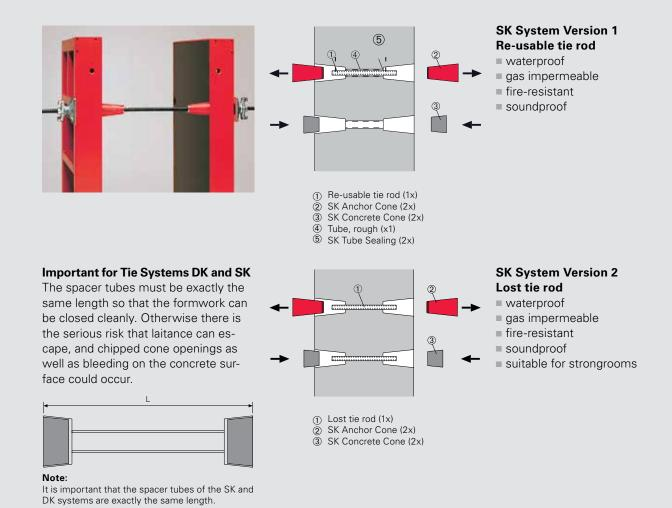


A granular material with particles of a suitable size for the gap is added to the sealing compound which centres the concrete cone in the pocket, and prevents any settling.

#### Sealing compound

- 2-component adhesive
- Grey concrete colour
- Processing time of 1 hour at 23 °C
- Salt water resistant
- Heat and cold resistant
- Acid resistant to limited extent
  In accordance with the KTW recommendation concerning the levels of polymers in drinking water and the recommendation of the DVGW (German Technical and Scientific Association for Gas and Water) suitable for:
- drinking water tanks
- containers for foodstuffs





# Careful working procedures guarantee tight and clean tie points

#### Removing the DK Sealing Cone

After striking, the DK Sealing Cone is removed by means of the DK Cone Spanner UNI. The spanner is simply fitted on the cone, then slightly turned and pulled out together with the sealing cone. The cones can be re-used.

A careful working procedure when installing the spacer tubes results in tight and clean tie points.



Removing the DK Sealing Cones with the DK Cone Spanner UNI.

#### **Installing the Concrete Cone**

#### Important:

The surface of the cone opening must be dry and free of ice, grease and dust. The surface temperature of the sealing compound, cone and surrounding concrete must be min. + 5  $^{\circ}$ C.



Coat the cleaned pocket sparingly with the sealing compound.



Hold the concrete cone with a pair of cone pliers, and coat its tapered surface and end evenly with sealing compound.

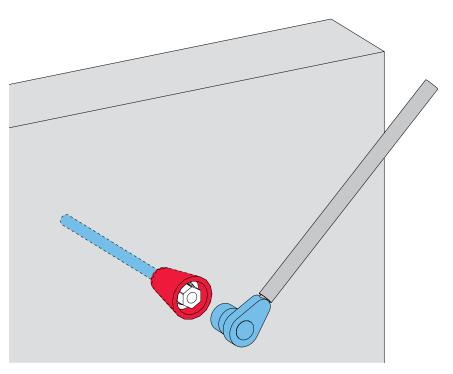


Insert the concrete cone into the pocket, and turn slightly several times to ensure that the sealing compound is evenly spread.

#### Removing the SK Tie Cone

The following tools are needed to remove the SK Tie Cones:

Cone	Tool
SK Anchor Cone	Socket SW 27 – 1/2*
DW 15	item no. 029650
SK Anchor Cone DW 20	Socket Wrench SW 36 item no. 031480
SK Anchor Cone	Socket SW 46 – 1*
DW 26	item no. 029630



Depending on the SK Tie Cone used, the Socket SW 27, 36 or 46 is required.



Tap the concrete cone flush with the cone gauge.



Scrap the surplus compound off with a filling knife.



A clean and tight tie point with the PERI Tie System.

# **Special application features**

#### Waterproof concrete

# Waterproof is not the same as impermeable to water

"Impermeable to water" is used to describe materials and components into which water cannot penetrate. With "waterproof" components, more water evaporates from the side facing away than penetrates the side in contact with the water.

#### This means

With sealing cones which are less than 50 mm in length, there is a risk of water penetrating in the vicinity of the tie point, getting round the cone and passing along the shrinkage crack around the spacer tube. For this reason, the Sealing Cones DW 15/55 DK or SK Tie Cones DW 15 should always be used for waterproof concrete.

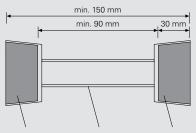
#### **Gas-proof concrete**

# Gas-proof is not the same as gas-tight.

The PERI Tie Systems do not affect the diffusion resistance of concrete walls.

#### Fire protection

When complying with the measures represented in the drawing, the tie point created with the PERI Tie System DK or SK does not have any negative impact on Fire Resistance Class F 90 according to DIN 4102, Part 4.



Concrete Cone Spacer Tube Concrete Cone

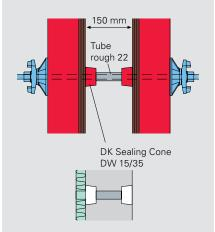
A tie point formed in this way corresponds to DIN 4102, Part 4 requirements and thus complies with Fire Resistance Class F 90 specifications. Also possible with DK Concrete Cone UNI 58/52.

If the Concrete Cone DW 15-58/30 is installed in an offset manner, the Repoxal Adhesive 031550 must be used. In that case the tie point does not comply with Fire Resistance Class F 90.

#### Soundproofing

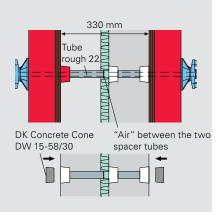
#### Airborne sound

Regardless of the wall thickness, the use of the DK and SK systems does not have any measurable negative influences on the airborne sound insulation of the walls. This applies to all wall thicknesses, with or without insulating board fitted.

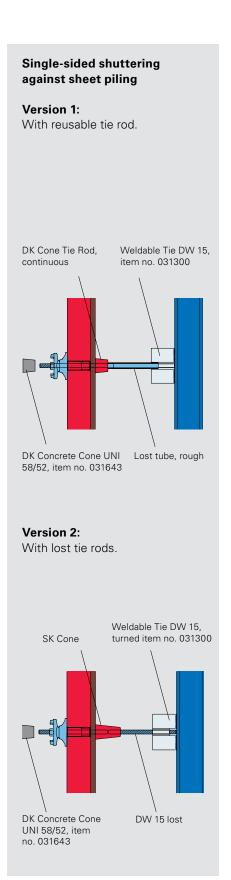


#### Structure-borne sound

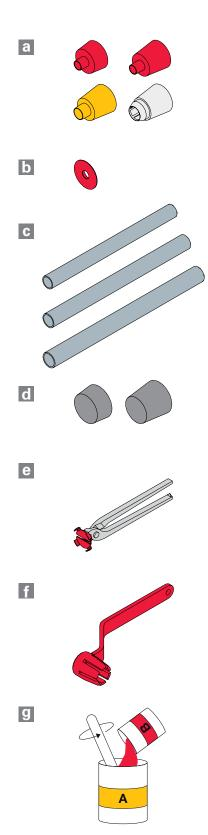
With cavity walls, please note that the spacer tubes are not continuous in the area of the insulation. The recommendations for preventing transmission of airborne sound in cavity walls are the same as for solid walls.



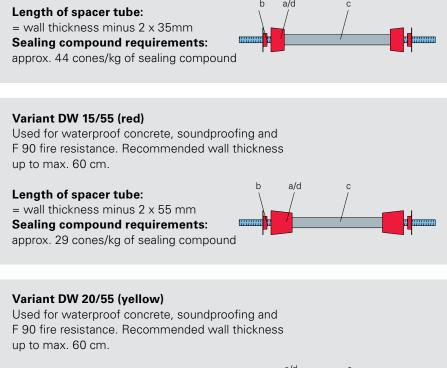
# **Architectural concrete** For different architectural requirements, other concrete cone variants can be used, e.g. recessed or with shadow joint (the colour of the cones may vary). 0 0 Concrete cones with shadow joint glued in place. DK Concrete Cone DW 15-58/30, item no. 031642 DK Concrete Cone Architectural 01 DW 15-58/52, item no. 031641 Shadow joint =

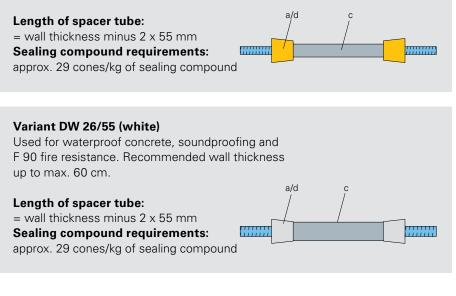


## **DK Sealing Cones**



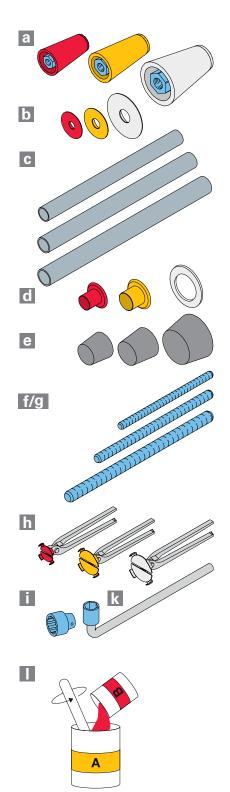
# Variant DW 15/35 (red) Used for soundproofing and F 90 fire resistance. Recommended wall thickness up to max. 60 cm. Length of spacer tube: = wall thickness minus 2 x 35mm Sealing compound requirements: approx. 44 cones/kg of sealing compound





Com- po- nent	Item no.	Designation	re-usable
			_
Varia	nt DW 15/3	35	
а	031635	DK Sealing Cone DW 15/35	×
b	031639	SK Sealing Ring UNI DW 15	×
С	065027	Tube rough 22, L = 2.0 m	
d	031642	DK Concrete Cone DW 15-58/30	
е	031644	DK Cone Pliers 58	Х
f	031655	DK Cone Spanner UNI	Х
g	131709	Sealing Compound-3 / Set of 6 Tins	
Varia	nt DW 15/!	55	
а	031636	DK Sealing Cone DW 15/55	Х
b	031639	SK Sealing Ring UNI DW 15	Х
С	065027	Tube rough 22, L = 2.0 m	
d	031643	DK Concrete Cone UNI 58/52	
е	031644	DK Cone Pliers 58	Х
f	031655	DK Cone Spanner UNI	Х
g	131709	Sealing Compound-3 / Set of 6 Tins	
Varia	nt DW 20/!	55	
а	031637	DK Sealing Cone DW 20/55	Х
С	031626	Tube rough 28, L = 3.0 m	
d	031643	DK Concrete Cone UNI 58/52	
е	031644	DK Cone Pliers 58	Х
f	031655	DK Cone Spanner UNI	Х
g	131709	Sealing Compound-3 / Set of 6 Tins	
Varia	nt DW 26/	55	_
а	031638	DK Sealing Cone DW 26/55	Х
С	031634	Tube rough 42, L = 3.0 m	
d	031643	DK Concrete Cone UNI 58/52	
е	031644	DK Cone Pliers 58	х
f	031655	DK Cone Spanner UNI	Х
g	131709	Sealing Compound-3 / Set of 6 Tins	

#### **SK Anchor Cones**



#### Variant DW 15 (red)

Used for waterproof concrete, gasproof concrete, soundproofing and F 90 fire resistance. If used without spacer tubes, still suitable for radiation-proof walls and high security areas.

Recommended wall thickness from 24 cm.

#### Length of spacer tube:

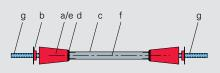
= wall thickness minus 2 x 107 mm

#### Length of Tie Rod DW 15:

= wall thickness minus 2 x 55 mm

#### Sealing compound requirements:

approx. 29 cones/kg of sealing compound



When using the SK Sealing Ring with SK Tie Cone, the tie rod must be shortened by 1 mm at each end.

#### Variant DW 20 (yellow)

Used for waterproof concrete, gasproof concrete, soundproofing and F 90 fire resistance. If used without spacer tubes, still suitable for radiation-proof walls and high security areas.

Recommended wall thickness from 30 cm.

#### Length of spacer tube:

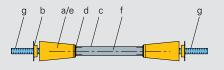
= wall thickness minus 2 x 130 mm

#### Length of Tie Rod DW 20:

= wall thickness minus 2 x 65 mm

#### Sealing compound requirements:

approx. 22 cones/kg of sealing compound



When using the SK Sealing Ring with SK Tie Cone, the tie rod must be shortened by 1.5 mm at each end.

#### Variant DW 26 (white)

Used for waterproof concrete, gasproof concrete, soundproofing and F 90 fire resistance. If used without spacer tubes, still suitable for radiation-proof walls and high security areas.

Recommended wall thickness from 35 cm.

#### Length of spacer tube:

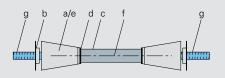
= wall thickness minus 2 x 142 mm

#### Length of Tie Rod DW 26:

= wall thickness minus 2 x 75 mm

#### Sealing compound requirements:

approx. 13 cones/kg of sealing compound



When using the SK Sealing Ring with SK Tie Cone, the tie rod must be shortened by 2 mm at each end.

Com- po- nent	Item no.	Designation	re-usable
Varia	nt DW 15		
а	126609	SK Anchor Cone DW 15 / 2	Х
b	031639	SK Sealing Ring UNI DW 15	Х
С	065027	Tube rough 22, L = 2.0 m	
d	031671	SK Tube Seal 22	
е	031643	DK Concrete Cone UNI 58/52	Х
f	030030	Tie Rod DW 15, Special Length	Х
g	030030	Tie Rod DW 15, Special Length	Х
h	031644	DK Cone Pliers 58	Х
i	029650	12-point Nut SW 27 - 1/2"	Х
k	072180	Ratchet Wrench 1/2"	Х
- 1	131709	Sealing Compound-3 / Set of 6 Tins	
Varia	nt DW 20		
а	031646	SK Anchor Cone DW 20	Х
b	031648	SK Sealing Ring DW 20	Х
С	031626	Tube rough 28, L = 3.0 m	
d	031672	SK Tube Seal 28	
е	031650	SK Concrete Cone DW 20-67/60	
f	030700	Tie Rod DW 20, Special Length	
g	030700	Tie Rod DW 20, Special Length	Х
h	031656	SK Cone Pliers 67	Х
i	031480	Socket Wrench SW 36	Х
I	131709	Sealing Compound-3 / Set of 6 Tins	
Varia	nt DW 26		
а	031647	SK Anchor Cone DW 26	Х
b	031649	SK Sealing Ring DW 26	X
С	031634	Tube rough 42, L = 3.0 m	
d	126013	Seal Ring 60 x 15 x 4, EPDM	
е	031651	SK Concrete Cone DW 26-100/60	
f	030340	Tie Rod DW 26, Special Length	
g	030340	Tie Rod DW 26, Special Length	Х
h	031657	SK Cone Pliers 100	Х
i	029630	12-point Nut SW 46 - 1"	Х
k	029610	Ratchet Wrench 1"	Х
- 1	131709	Sealing Compound-3 / Set of 6 Tins	


# Tie Technology DK, SK



Sewage works in Hameln, Germany.



B311 Local Bypass Tunnel, Ertingen, Germany.



#### Other examples of completed projects:

- Käppala Sewage Works 2001, Sweden
- Izmit Sewage Works, Turkey
- Sewage works in Villach, Austria
- Elevated Tanks in Weilheim, Germany
- Gaggenau Groundwater Reservoir, Germany
- Seitschen Bridge, Germany
- Spremberg Housing Development, Germany



Oeresund Tunnel, from Denmark to Sweden.



Tunnel in Häggsviksleden, Sweden.



Item no. Weight kg 031635

0.043

#### **DK Cone DW 15/35**

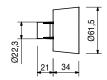
For fire-resistant and soundproof anchor points with DW 15. Resistant to seepage. For use with Spacer Tube rough 22.



#### Note

Delivery unit 50 pieces.





031636

0.063

#### **DK Cone DW 15/55**

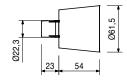
For waterproof, fire-resistant and soundproof anchor points with Tie Rod DW 15. Used with Spacer Tube rough 22.



Note

Delivery unit 50 pieces.





031637

0.055

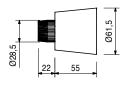
#### **DK Cone DW 20/55**

For waterproof, fire-resistant and soundproof anchor points with Tie Rod DW 20. Use with Spacer Tube rough 28.



Delivery unit 50 pieces.





031638

0.054

#### **DK Cone DW 26/55**

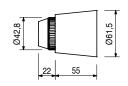
For waterproof, fire-resistant and soundproof anchor points with Tie Rod DW 26. Used with Spacer Tube rough 42.



#### Note

Delivery unit 50 pieces.





112937

0.173

#### **Sealing Cone MX 15**

For use with MAXIMO. Use with Anchor MX.



#### Note

For use with waterproofed concrete or architectural concrete.





Accessories

126696

1.220

Magnet Cone Spanner MX 15 / MX 18



 Item no.
 Weight kg

 127425
 0.160

Magnet Cone MX 18 - 55

For the use with MAXIMO. Use with Anchor MX.

Note

For the use with waterproof concrete or architectural concrete.







Accessories

126696 1.220

Magnet Cone Spanner MX 15 / MX 18

110675 0.172

Sealing Cone TRH 55

For use with TRIO Housing. Use with Anchor TRH.







031642 0.152

DK Concrete Cone DW 15-58/30

For closing anchor points with DK Sealing Cone DW 15/35, DW 15/55, DW 20/55, DW 26/55, SK Anchor Cone DW 15, Magnet Cone MX 15 - 55, Magnet Cone MX 18 - 55, Arch. Leading Cone M24.

Note

Delivery unit 50 pieces.





031643 0.241

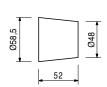
**DK Concrete Cone UNI 58/52** 

For closing anchor points with DK Sealing Cone DW 15/55, DW 20/55, DW 26/55, SK Anchor Cone DW 15, Magnet Cone MX 15 - 55, Magnet Cone MX 18 - 55, Arch. Leading Cone M24.

Note

Delivery unit 50 pieces.



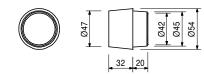


ltem no.	Weight kg
132972	0.206

#### DK Concrete Cone Architect./02 DW 15-58/52

For closing anchor points with DK Sealing Cone DW 15/55, DW 20/55, DW 26/55, SK Anchor Cone DW 15, Magnet Cone MX 15 - 55, Magnet Cone MX 18 - 55, Arch. Leading Cone M24 with corresponding architectural requirements.





031641 0.208

#### DK Concrete Cone Architect./01 DW 15-58/52

For closing anchor points with DK Sealing Cone DW 15/55, DW 20/55, DW 26/55, SK Anchor Cone DW 15, Magnet Cone MX 15 - 55, Magnet Cone MX 18 - 55, Arch. Leading Cone M24 with corresponding architectural requirements.



#### Note

Delivery unit 50 pieces. Will placed by 132972.





126609

0.593

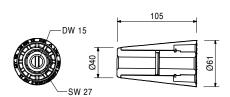
#### SK Anchor Cone DW 15 / 2

For waterproof, fire-resistant, soundproof and radiation-proof anchor points with Tie Rod DW 15. Suitable for vaults and strongrooms.



#### **Technical Data**

Permissible tension force 90 kN. Tie rod length = wall thickness -  $2 \times 55$  mm

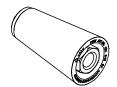


031646

1.030

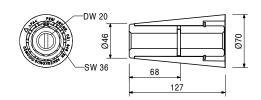
#### SK Anchor Cone DW 20

For waterproof, fire-resistant, soundproof and radiation-proof anchor points with Tie Rod DW 20. Suitable for vaults and strongrooms.



#### **Technical Data**

Permissible tension force 150 kN. Tie rod length = wall thickness -  $2 \times 65 \text{ mm}$ 



PERI

1.920 ltem no. Weight kg

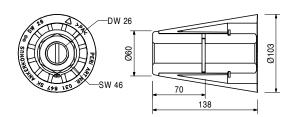
#### **SK Anchor Cone DW 26**

For waterproof, fire-resistant, soundproof and radiation-proof anchor points with Tie Rod DW 26. Suitable for vaults and strongrooms.



#### **Technical Data**

Permissible tension force 250 kN. Tie rod length = wall thickness -  $2 \times 75 \text{ mm}$ 



031639 0.006

#### SK Sealing Washer UNI DW 15

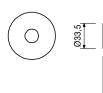
For sealing DK Sealing Cones DW 15 and SK Anchor Cones DW 15 on the formwork side.

#### Note

Delivery unit 50 pieces.

When using the SK Sealing Cover with SK Anchor Cone, the tie rod must be shortened by 1 mm on each side.





031648

0.008

#### SK Sealing Washer DW 20

For sealing SK Anchor Cones DW 20 on the formwork side.

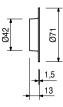
#### Note

Delivery unit 50 pieces.

When using the SK Sealing Cover with SK Anchor Cone, the tie rod must be shortened by 1.5 mm on each side.







031649

0.014

#### SK Sealing Washer DW 26

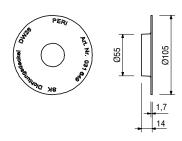
For sealing SK Anchor Cones DW 26 on the formwork side.

#### Note

Delivery unit 50 pieces.

When using the SK Sealing Cover with SK Anchor Cone, the tie rod must be shortened by 2 mm on each side.







 Item no.
 Weight kg

 031671
 0.002

SK Tube Seal 22

For spacer tube rough.

Note

Delivery unit 250 pieces.







031672

0.003

SK Tube Seal 28

For spacer tube rough.

Note

Delivery unit 250 pieces.







126013

0.002

Sealing Ring 60 x 15 x 4, EPDM

For spacer tube rough.

Note

Delivery unit 100 pieces.







031643

0.241

**DK Concrete Cone UNI 58/52** 

For closing anchor points with DK Sealing Cone DW 15/55, DW 20/55, DW 26/55, SK Anchor Cone DW 15, Magnet Cone MX 15 - 55, Magnet Cone MX 18 - 55, Arch. Leading Cone M24.

Note

Delivery unit 50 pieces.







031650

0.364

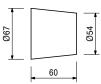
SK Concrete Cone DW 20-67/60

For closing anchor points with SK Anchor Cone DW 20.

Note

Delivery unit 50 pieces.





Accessories

131709

9.980

Sealing Compound-3, 6 cans-set



Item no. Weight kg 031651 0.801

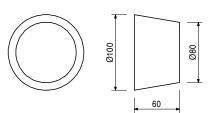
SK Concrete Cone DW 26-100/60

For closing anchor points with SK Anchor Cone DW 26.

Note

Delivery unit 50 pieces.





Accessories

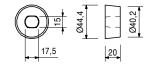
131709 9.980 Sealing Compound-3, 6 cans-set

104643

SK Lead Cone DW 15 0.260

> For closing tie holes with SK Anchor Cone DW 15 for radiation-proof areas.



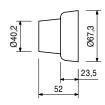


031652 0.247 KK Concrete Cone M24-67/52

For closing anchor points with Climbing Cone-2, M24/DW 15 and Screw-On Cone-2 M24/DW 20.

Note

Delivery unit 50 pieces.



Accessories

131709

9.980

Sealing Compound-3, 6 cans-set

031653

0.364

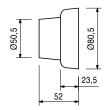
KK Concrete Cone M30-80/52

For closing anchor points with Climbing Cone-2 M30/DW 20 or Screw-On Cone M30/DW 26.



Note

Delivery unit 50 pieces.



Accessories

131709 9.980 Sealing Compound-3, 6 cans-set



Item no. Weight kg

031654 0.512

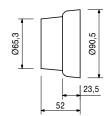
#### KK Concrete Cone M36-90/52

For closing anchor points with Climbing Cone-2 M36/DW 26.



Note

Delivery unit 50 pieces.



Accessories

131709 9.980 Sealing Compound-3, 6 cans-set

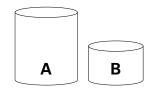
131709 9.980 Sealing Compound-3, 6 cans-set

For bonding PERI Concrete Cones.

Note

See Safety Data sheet! Consisting of:

6 x Component A, 6 x Component B



131710 0.890

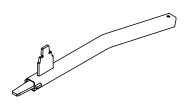
Sealing Adhesive-3 can CO-A

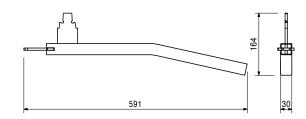
131711 0.670

Sealing Adhesive-3 can CO-B

126696 1.220 Magnet Cone Spanner MX 15 / MX 18

For dismantling of Magnet Cone MX 15 and MX 18.







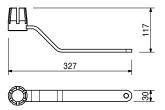
 Item no.
 Weight kg

 031655
 0.940

#### **DK Cone Remover UNI**

For removing DK Sealing Cones.

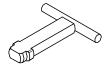


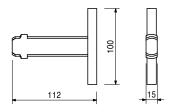


110634 0.383

#### Cone Spanner TRH

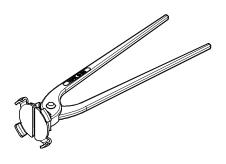
For removing Sealing Cone TRH 55.

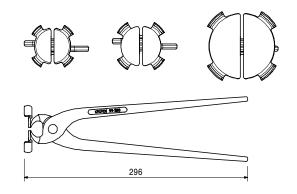




031644 0.588 031656 0.600 031657 0.660 DK, SK Tong for Concrete Cones DK Tong for Concrete Cone 58 SK Tong for Concrete Cone 67 SK Tong for Concrete Cone 100

For holding DK, SK or KK Concrete Cones with corresponding diameter during installation.





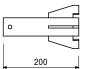
101995

1.020

#### **Concrete Cone Gauge**

Installation of concrete cones flush with the surface.







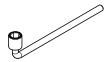


 Item no.
 Weight kg

 031480
 2.460

Socket Wrench SW 36, chrome-plated

For various purposes.





072180

0.560

Ratchet Wrench 1/2"

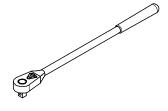


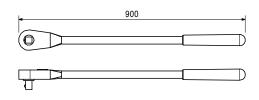


029610

5.300

Ratchet Wrench 1"





029630

0.580

Socket SW 46-1"

Fits to Hex. Bolts M30.





029650

0.160

Socket SW 27-1/2"





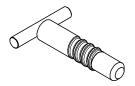


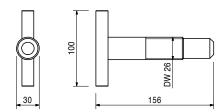


Item no. Weight kg 115499 0.878

#### **Leading Cone Screw DW 26**

For recovering the Arch. Leading Cone M24/DW 26.





116385 0.189

#### Arch. Leading Cone M24/DW 26

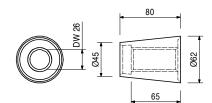
Leading cone for single- or double-sided architectural concrete anchorings CB.

Creates a recess for Arch. Mounting Cone M24 and Concrete Cone DK 58/52.



Note

Plastic version.



Accessories

115499 0.878

**Leading Cone Screw DW 26** 

125512 0.966

#### Arch. Leading Cone M24/DW 26 Steel

Leading cone for single- or double-sided architectural anchorings CB.

Creates a recess for Arch. Mounting Cone M24 and concrete cone DK 58/52.

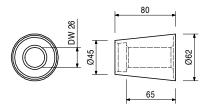
Can also be used as shear cone for anchoring FB or KG Brackets.



Steel version.

Seperate design information on request.





Accessories

115499 0.878

**Leading Cone Screw DW 26** 



 Item no.
 Weight kg

 031300
 1.350

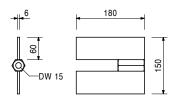
Weld on Anchor DW 15

For anchoring single-sided formwork.



#### Technical Data

Permissible tension force 90 kN.

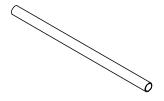



065027

0.359

Spacer Tube rough DR 22, I = 2.00 m

Plastic spacer tube for DW 15, B 15.



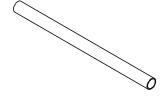


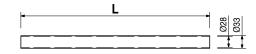
031626

0.886

Spacer Tube rough DR 28, I = 3.00 m

Plastic Spacer Tube for DW 20, B 20.



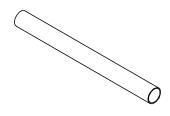



031634

1.250

Spacer Tube rough DR 42, I = 3.00 m

Plastic spacer tube for DW 20, 26.





030030 1.440 030050 0.000 Tie Rod DW 15 Tie Rod DW 15, spec. length Cutting Cost Tie Rod DW 15, B 15 Note

Non-weldable! Take official Approval into consideration!

**Technical Data** 

Permissible tension force 90 kN.



DW 15



Item no.	Weight kg
030700	2.560
030800	0.000

Tie Rod DW 20 Tie Rod DW 20, spec. length Cutting Cost Tie Rod DW 20/B 20 Note

Non-weldable! Take official Approval into consideration!

**Technical Data** 

Permissible tension force 150 kN.





030340	4.480
030500	0.000

Tie Rod DW 26 Tie Rod DW 26, spec. length Cutting Cost Tie Rod DW 26

Note

Non-weldable! Take official approval into consideration!

**Technical Data** 

Permissible tension force 250 kN.





## **PERI International**



#### **North America**

- CA Canada PERI Formwork Systems, Inc. www.peri.ca
- MX Mexico PERI Cimbras y Andamios, S.A. de C.V. www.peri.com.mx
- PA Panama
  PERI Panama Inc.
  www.peri.com.pa
- PERI Formwork Systems, Inc. www.peri-usa.com

#### **South America**

- AR Argentina PERI S.A. www.peri.com.ar
- BR Brazil
  PERI Formas e Escoramentos Ltda.
  www.peribrasil.com.br
- CL Chile PERI Chile Ltda. www.peri.cl
- CO Colombia PERI S.A.S. www.peri.com.co
- PERI Peruana S.A.C. www.peri.com.pe

#### **Africa**

- AO Angola Pericofragens, Lda. www.peri.pt
- DZ Algeria S.A.R.L. PERI www.peri.dz
- EG Egypt
  Egypt Branch Office
  www.peri.com.eg
- MA Morocco PERI S.A. www.peri.ma
- MZ Mozambique PERI (Pty.) Ltd. www.peri.co.mz
- NA Namibia PERI (Pty.) Ltd. www.peri.na
- NG Nigeria PERI Nigeria Ltd. www.peri.ng
- TN Tunisia PERI S.A.U. www.peri.es
- TZ Tanzania
  PERI Formwork and Scaffolding Ltd
  www.peri.co.tz
- ZA South Africa PERI Formwork Scaffolding (Pty) Ltd www.peri.co.za

#### Asia

- AE United Arab Emirates PERI (L.L.C.) www.peri.ae
- AZ Azerbaijan
  PERI Repesentative Office
  www.peri.com.tr
- HK Hong Kong PERI (Hong Kong) Limited www.perihk.com
- ID Indonesia PT Beton Perkasa Wijaksana www.betonperkasa.com
- IL Israel PERI F.E. Ltd. www.peri.co.il
- IN India PERI (India) Pvt Ltd www.peri.in
- IR Iran PERI Pars. Ltd. www.peri.ir
- JO Jordan PERI GmbH – Jordan www.peri.com
- JP Japan PERI Japan K.K. www.peri.co.jp
- KR Korea PERI (Korea) Ltd. www.perikorea.com
- KW Kuwait PERI Kuwait W.L.L. www.peri.com.kw

- KZ Kazakhstan TOO PERI Kazakhstan www.peri.kz
- LB Lebanon PERI Lebanon Sarl lebanon@peri.de
- MY Malaysia PERI Formwork Malaysia Sdn. Bhd. www.perimalaysia.com
- OM Oman PERI (L.L.C.) www.peri.ae
- PH Philippines PERI-Asia Philippines, INC. www.peri.com.ph
- QA Qatar PERI Qatar LLC www.peri.qa
- SA Saudi Arabia PERI Saudi Arabia Ltd. www.peri.com.sa
- SG Singapore PERI Asia Pte Ltd www.periasia.com
- TH Thailand Peri (Thailand) Co., Ltd. www.peri.co.th
- TR Turkey PERI Kalıp ve İskeleleri www.peri.com.tr
- VN Vietnam
  PERI ASIA PTE LTD
  www.peri.com.vn



#### **Oceania**

AU Australia
PERI Australia Pty. Ltd.
www.periaus.com.au

#### **Europe**

- AL Albania PERI Kalıp ve İskeleleri www.peri.com.tr
- AT Austria PERI Ges.mbH www.peri.at
- BA Bosnia and Herzegovina PERI oplate i skele d.o.o www.peri.com.hr
- BE Belgium PERI N.V. www.peri.be
- BG Bulgaria PERI Bulgaria EOOD www.peri.bg
- BY Belorussia IOOO PERI www.peri.by
- CH Switzerland PERI AG www.peri.ch
- CZ Czech Republic PERI spol. s r.o. www.peri.cz
- DE Germany PERI GmbH www.peri.de

- DK Denmark PERI Danmark A/S www.peri.dk
- EE Estonia PERI AS www.peri.ee
- ES Spain PERI S.A.U. www.peri.es
- FI Finland PERI Suomi Ltd. Oy www.perisuomi.fi
- FR France PERI S.A.S. www.peri.fr
- GB United Kingdom PERI Ltd. www.peri.ltd.uk
- **GR** Greece PERI Hellas Ltd. www.perihellas.gr
- HR Croatia PERI oplate i skele d.o.o. www.peri.com.hr
- HU Hungary PERI Kft. www.peri.hu
- IR Ireland Siteserv Access & Formwork www.siteservaccess.ie
- IS Iceland Armar ehf. www.armar.is

- IT Italy PERI S.r.I. www.peri.it
- LT Lithuania PERI UAB www.peri.lt
- LU Luxembourg N.V. PERI S.A. www.peri.lu
- LV Latvia PERI SIA www.peri-latvija.lv
- NL Netherlands PERI b.v. www.peri.nl
- NO Norway PERI Norge AS www.peri.no
- PL Poland PERI Polska Sp. z o.o. www.peri.com.pl
- PT Portugal Pericofragens Lda. www.peri.pt
- RO Romania PERI România SRL www.peri.ro
- RS Serbia PERI oplate d.o.o. www.peri.rs
- RU Russia OOO PERI www.peri.ru

- SE Sweden PERI Sverige AB www.peri.se
- SI Slovania PERI oplate i skele d.o.o www.peri.com.hr
- SK Slovakia PERI spol. s. r.o. www.peri.sk
- UA Ukraine TOW PERI www.peri.ua

# The optimal System for every Project and every Requirement



Wall Formwork



Column Formwork



Slab Formwork



**Climbing Systems** 



**Bridge Formwork** 



**Tunnel Formwork** 



Shoring Systems



**Construction Scaffold** 



Facade Scaffold



**Industrial Scaffold** 



Access



**Protection Scaffold** 



Safety Systems



System-Independent Accessories



Services



PERI GmbH
Formwork Scaffolding Engineering
Rudolf-Diesel-Strasse 19
89264 Weissenhorn
Germany
Tel. +49 (0)7309.950-0
Fax +49 (0)7309.951-0
info@peri.com
www.peri.com







